

180 Days of LANGUAGE FIFEED CEAGE



TABLE OF CONTENTS

Introduction and Research	
How to Use This Book	5
Standards Correlations	11
Daily Practice Pages	12
Answer Key	192
References Cited	207
Contents of the Digital Resource CD	208

INTRODUCTION AND RESEARCH

People who love the English language often lament the loss of grammar knowledge and the disappearance of systematic grammar instruction. We wince at emails with errors, such as when the noun *advice is* used instead of the verb *advise*. We may set aside a résumé with the incorrect placement of an apostrophe. And some of us pore (not pour) over entertaining punctuation guides such as *Eats, Shoots and Leaves* by Lynne Truss (2003). We chuckle over collections of bloopers such as *Anguished English: An Anthology of Accidental Assaults upon Our Language* by Richard Lederer (1987).

Even though we worry about grammar, our students arrive at school with a complex set of grammar rules in place—albeit affected by the prevailing dialect (Hillocks and Smith 2003, 727). For example, while students may not be able to recite the rule for where to position an adjective, they know intuitively to say *the yellow flower* instead of *the flower yellow*. All this knowledge comes without formal instruction. Further, young people easily shift between articulating or writing traditional patterns of grammar and communicating complete sentences with startling efficiency: IDK (I don't know), and for the ultimate in brevity, K (okay).

So, if students speak fairly well and have already mastered a complex written shorthand, why study grammar? Researchers provide us with three sound reasons:

- 1. the insights it offers into the way the language works
- 2. its usefulness in mastering standard forms of English
- **3.** its usefulness in improving composition skills (Hillocks and Smith 1991, 594)

INTRODUCTION AND RESEARCH (cont.)

Studying grammar also provides users—teachers, students, and parents—with a common vocabulary to discuss both spoken and written language. The Assembly for the Teaching of English Grammar states, "Grammar is important because it is the language that makes it possible for us to talk about language. Grammar names the types of words and word groups that make up sentences not only in English but in any language. As human beings, we can put sentences together even as children—we all *do* grammar. But to be able to talk about how sentences are built, about the types of words and word groups that make up sentences—that is *knowing about* grammar."

With the publication of the Common Core State Standards, key instructional skills are identified, such as identifying parts of speech, using prepositional phrases, capitalizing, and correctly using commas. Writing conventions such as punctuation serve an important function for the reader—setting off syntactic units and providing intonational cues and semantic information. Capitalization provides the reader with such cues as sentence beginnings and proper nouns (Hodges 1991, 779).

The Need for Practice

To be successful in today's classroom, students must deeply understand both concepts and procedures so that they can discuss and demonstrate their understanding. Demonstrating understanding is a process that must be continually practiced in order for students to be successful. According to Marzano, "practice has always been, and always will be, a necessary ingredient to learning procedural knowledge at a level at which students execute it independently" (2010, 83). Practice is especially important to help students apply their concrete, conceptual understanding of a particular language skill.

Understanding Assessment

In addition to providing opportunities for frequent practice, teachers must be able to assess students' comprehension and word-study skills. This is important so that teachers can adequately address students' misconceptions, build on their current understanding, and challenge them appropriately. Assessment is a long-term process that often involves careful analysis of student responses from a lesson discussion, project, practice sheet, or test. When analyzing the data, it is important for teachers to reflect on how their teaching practices may have influenced students' responses, and to identify those areas where additional instruction may be required. In short, the data gathered from assessments should be used to inform instruction: slow down, speed up, or reteach. This type of assessment is called *formative assessment*.

HOW TO USE THIS BOOK

With *180 Days of Language*, students receive practice with punctuation, identifying parts of speech, capitalization, and spelling. The daily practice will develop students' writing efforts and oral reading skills.


Easy to Use and Standards-Based

These activities reinforce grade-level skills across a variety of language concepts. The questions are provided as a full practice page, making them easy to prepare and implement as part of a classroom morning routine, at the beginning of each language arts lesson, or as homework.

Every practice page provides questions that are tied to a language standard. Students are given opportunities for regular practice in language skills, allowing them to build confidence through these quick standards-based activities.

Question	Language Skill	Common Core State Standard
1–2	punctuation	Language Standard 5.2 —Demonstrate command of the conventions of standard English capitalization, punctuation , and spelling when writing.
3	capitalization	Language Standard 5.2 —Demonstrate command of the conventions of standard English capitalization , punctuation, and spelling when writing.
4–7	parts of speech	Language Standard 5.1 —Demonstrate command of the conventions of standard English grammar and usage when writing or speaking .
8	spelling	Language Standard 5.2 —Demonstrate command of the conventions of standard English capitalization, punctuation, and spelling when writing.

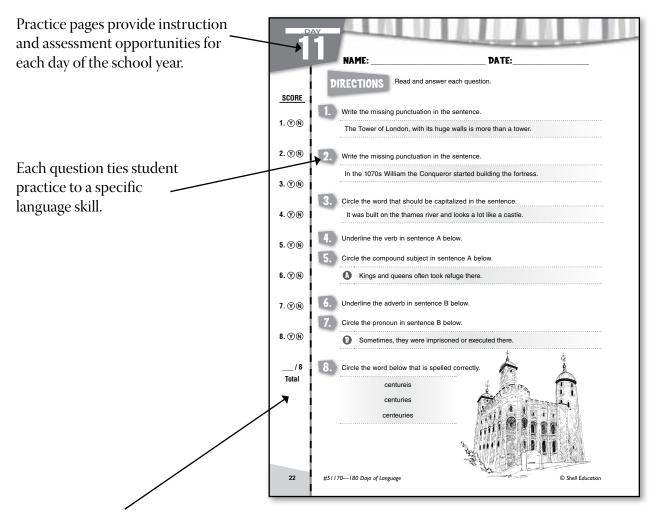
Note: Because articles and possessive pronouns are also adjectives, they are included in the answer key as such. Depending on students' knowledge of this, grade activity sheets accordingly.



HOW TO USE THIS BOOK (cont.)

Using the Practice Pages

Practice pages provide instruction and assessment opportunities for each day of the school year. Teachers may wish to prepare packets of weekly practice pages for the classroom or for homework. As outlined on page 5, every question is aligned to a language skill.



Using the Scoring Guide

Use the scoring guide along the side of each practice page to check answers and see at a glance which skills may need more reinforcement.

Fill in the appropriate circle for each problem to indicate correct (Y) or incorrect (N) responses. You might wish to indicate only incorrect responses to focus on those skills. (For example, if students consistently miss items 2 and 4, they may need additional help with those concepts as outlined in the table on page 5.) Use the answer key at the back of the book to score the problems, or you may call out answers to have students self-score or peer-score their work.

DAY

	NAME:	DATE: _	
00005	DIRECTIONS Read and	d answer each question.	
SCORE	1. Write the missing punctual	tion in the sentence.	
1. Y N	Do you watch television s	hows about hospitals or crime	
2. Y N	2. Write the missing punctuat	tion in the sentence.	
3. Y N	A lot of what you see, suc	ch as blood and injuries is fake.	
	3. Circle the word that should	d be capitalized in the sentence.	
4. Y N	Michael crichton, a writer	and a TV producer, went to med	ical school.
5. YN	4. Underline the possessive	pronoun in sentence A below.	
6. Y N	5. Circle the plural noun in se	entence A below.	
A Medical school p		ared him for writing his realistic sto	ories.
7. ÝN	6. Underline the verbs in sen	tence B below.	
8. YN	Circle the pronoun in sente	ence B below.	
	B He wrote novels to pa	ay his way through school.	
/ 8 Total	8. Circle the word below that	is spelled correctly.	
	guidance	guidence	giudance

SCORE

1. (Y) (N)

2. (Y) (N)

3. (Y) (N)

4. (Y)(N)

5. (Y) (N)

6. (Y) (N)

7. **YN**

8. (Y) (N)

Total

- Underline the article in sentence B below.
 - 7. Circle the conjunction in sentence B below.
 - B When someone calls you a Pollyanna, smile and say "Thanks!"
- Circle the word below that is spelled correctly.

 optimist optimest optimits

98


DATE: NAME:

Read and answer each question

DIRECTIONS Read and answer each question.	1
	SCORE
Write the missing punctuation in the sentence.	
On August 8 1829, the first steam locomotive in America rolled down the tracks.	1. ((((((((((
2. Write the missing punctuation in the sentence.	2. YN
Built for hauling coal, the tracks were in Honesdale Pennsylvania.	3. YN
Circle the word that should be capitalized in the sentence.	
The locomotive was called the Stourbridge lion.	4. YN
Underline the complete subject in sentence A below.	5. (Y) (N)
Circle the prepositional phrase in sentence A below.	•
The engine had a lion painted on its front.	6. YN
6. Underline the common noun in sentence B below.	7. YN

- Circle the proper noun in sentence B below.
 - The locomotive is owned by the Smithsonian Institution. _____
- Circle the word below that is spelled correctly.

engineer enginere engeneer



8. YN

_ / 8

Total

CONTENTS OF THE DIGITAL RESOURCE CD

Teacher Resources

Resource	Filename
Diagnostic Assessment Directions	directions.pdf
Practice Page Item Analysis	pageitem.pdf pageitem.doc pageitem.xls
Student Item Analysis	studentitem.pdf studentitem.doc studentitem.xls
Standards Chart	standards.pdf

Student Resources

All of the 180 practice pages are contained in a single PDF. In order to print specific days, open the PDF and select the pages to print.

Resource	Filename
Practice Pages Day 1–Day 180	practicepages.pdf