BUILDING LANGUAGE: WORD SOUNDS

A manual of language exercises to build recognition and production of speech sounds and letters within words.

Jan Mackey

3.App.5ci. (Speech Pathology) M.A. (Applied Linguistics)

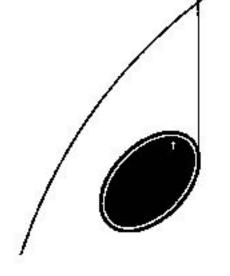
and

Robyn Dower

B.App.Sci. (Speech Pathology)

Illustrations by

Omiros Tsorbatzaglou B.A. Graphic Design



Words Work 12 Locksley Avenue Kow Victoria 3101

Telephone: (03) 9853 7673

Copyright May 1998 by J. Mackey and R. Dower

Illustrated by: Omidesign Australia Edited by: Omidesign Australia

Pre-press coordination: Omidesign Australia
Reformatting/ Typosoting: Omidesign Australia

Printed by: Valiant Press in association with Omidesign Australia

Valiant Press, 46-48 Intrepid Street, Berwick, Vic oria, Australia 3806. Tolophone: (03) 97961922

National Library of Australia Cataloguing-in-Publication entry:

Muckey, Jan

Building language: word sounds

Bibliography.

ISBN 0 646 35568 6

- Speech Study and teaching.
- Language disorders treatment
- Speech therapy
- Dower, Robyn
- n. Title

371.9142

Copyright 1998, Words Work.

All rights reserved. Permission is granted for the purchaser or their agent to photocopy and to make duplicating masters of pages in limited form for direct treatment use. No other parts may be reproduced or transmitted, in any form or by any means, electronic or mechanical, including photocopying and recording, or by any information storage and retrieval system, without written permission from the publisher.



Many people have contributed to the ideas and knowledge that form the basis of this book

We particularly thank our many clients who have shown courage in facing their communication difficulties, determination in working at rebuilding their skills and generosity in sharing their insights with us.

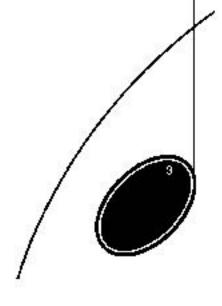
We recognise our colleague Christine Scott for her major role in the cevelopment of our knowledge of cognitive neuropsychological theory and her valuable feedback on our work.

Support has also been generously provided by Dr. Jacinta Douglas and Dr. Carmel Lum. We appreciate their expertise, suggestions, encouragement and practical assistance.

Our colleagues at Olympia Private Rehabilitation Hospital, Ivanhoe Manor and the Royal Taibot Rehabilitation Centre have given us constructive comments and we value their sharing of clinical knowledge.

Omittos Tsorbatzoglou, our artist, has shown great creativity and enthusiasm in his work on both books. We have enjoyed and benefited greatly from working with Omi.

We give special thanks to our families for their thoughtful and practical assistance.



CONTENTS

Introduction

Building Language: Word Sounds .	20		•	at i		•			0		Ų.			1
Why another language workbook?								ç	٠					3
How are the exercises structured?														
Grading of Tasks			,					•	•				ď	10



Hear the difference

(Recog	nising the difference between speech sou	nds}
Goals air	d Instructions	2
Level A-	Choose the word you hear Look and listen for initial sounds	
Level B	Chaose the word you bear Look and listen for close initial sounds	8
Level C	Listen for nose or mouth sounds	4
Level C	Choose the word you hear Look and listen for end sounds	4
	Look and listen for four choices	4



The shape of words

[KCEDG	nising the sound a shape of written wor	(sb
Goals and	I Instructions	130
	Choose the word to match the picture	
Lavel B-	Choase the word to match the picture	116
Level C-	Choose the word to match the picture	129

4

CONTENTS



Sounds and Letters

Matel	ina	sounds	and	their	etters
IMate	ning	500005	ana	111611	1611612

Goals an	dinstructions		٠	•	•	٠	•	•	•	•			•		•		90			140
Lovel A-	Choose the letter		٠	•	٠			0	٠	•	٥	ż	•	٠		83			Š.	141
	Choose the latter																			



Spell the Rhyme

[Recognising spelling and rhyming patterns]

Gaa's and Instructions	185
Level A- — Which word does not rhyme	189
Level 3 - Which word rhymas	192
Tevel C- Think of some words which thyme	. 98



0

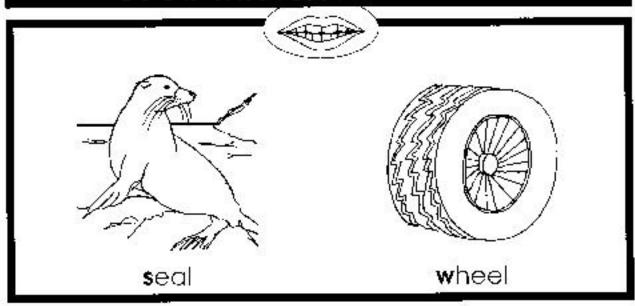
Щ

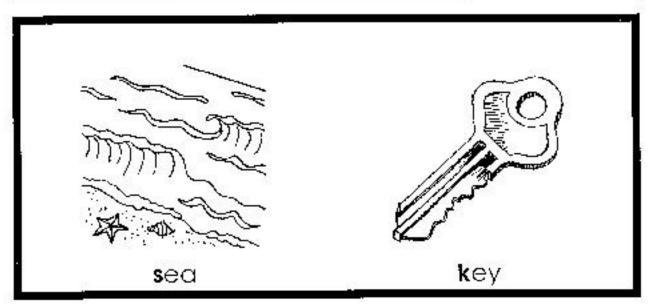
TABL

Appendix

Table of word frequency ratings		. 207
---------------------------------	--	-------


LOOK AND LISTEN FOR "s"

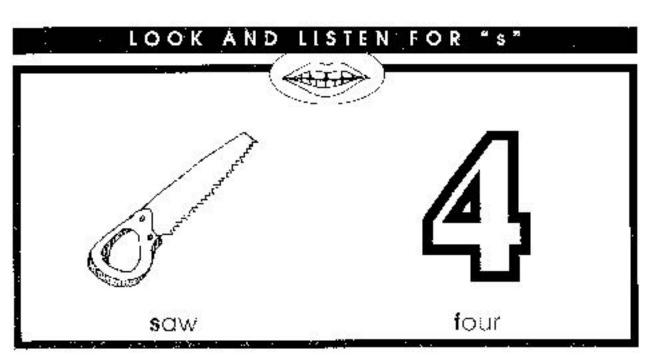


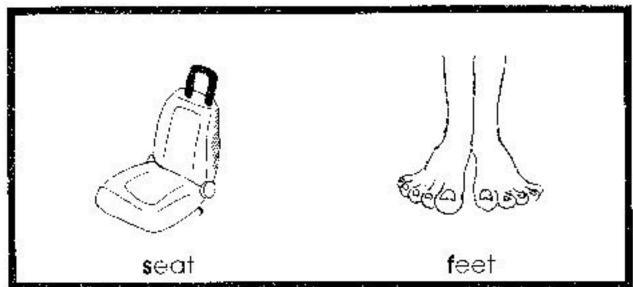


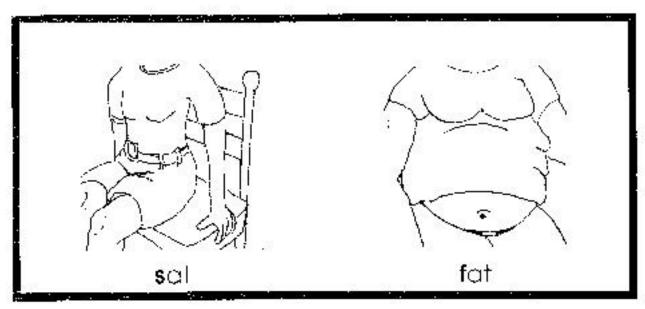


CONTRAST:	Auditory	VISUAL	INITIAL: 🗹
DISTANT:			FINAL:
CLOSE:			BLENDS: 🗌

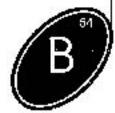




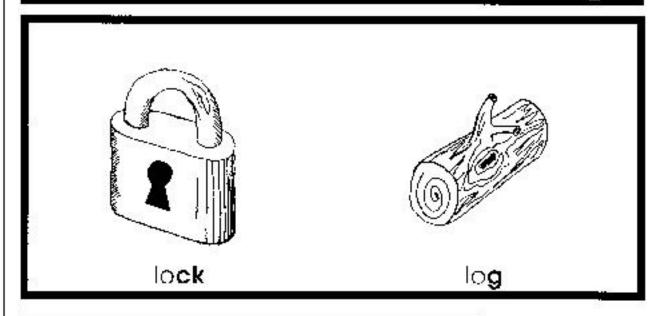


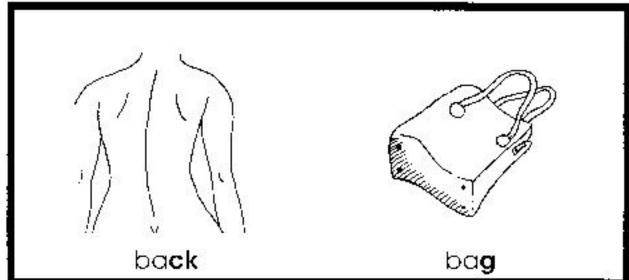


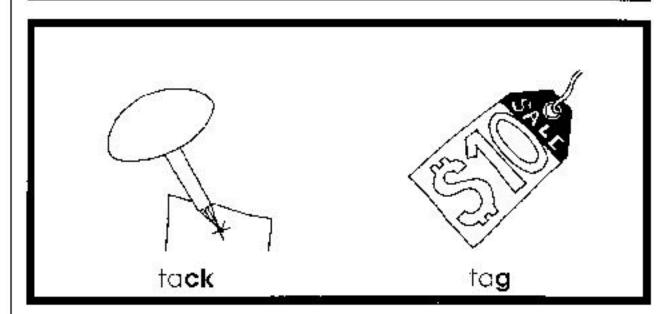
CONTRAST:	AUDITORY	VISUAL	INITIAL: 🗹
DISTANT:		✓	FINAL: 🗀
CLOSE:	\checkmark	<u> </u>	BLENDS:

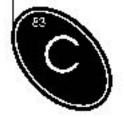


LOOK AND LISTEN FOR END SOUNDS



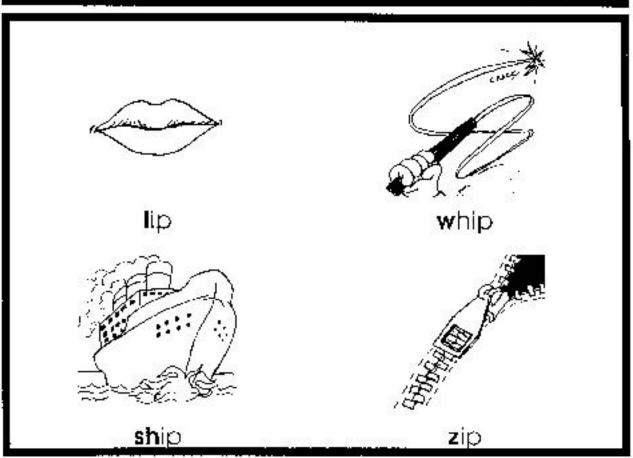


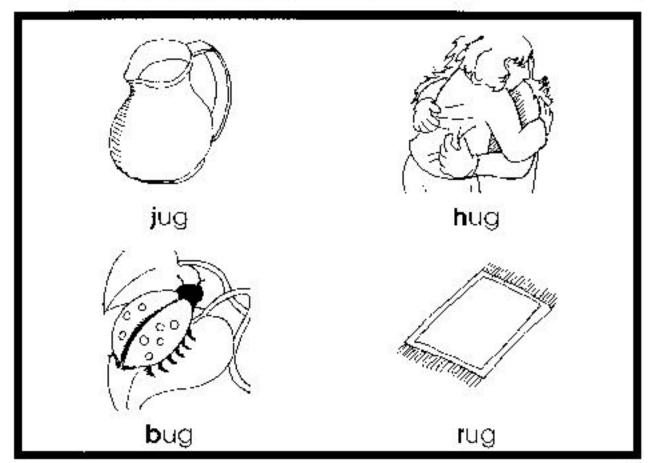




INITIAL:		CONTRAST:	Auditony	VISUAL	ı
FINAL:	\checkmark	DISTANT:			
BLENDS:		CLOSE:	\square	\square	

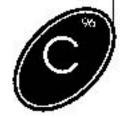
LOOK AND LISTEN FOR 4 CHOICES

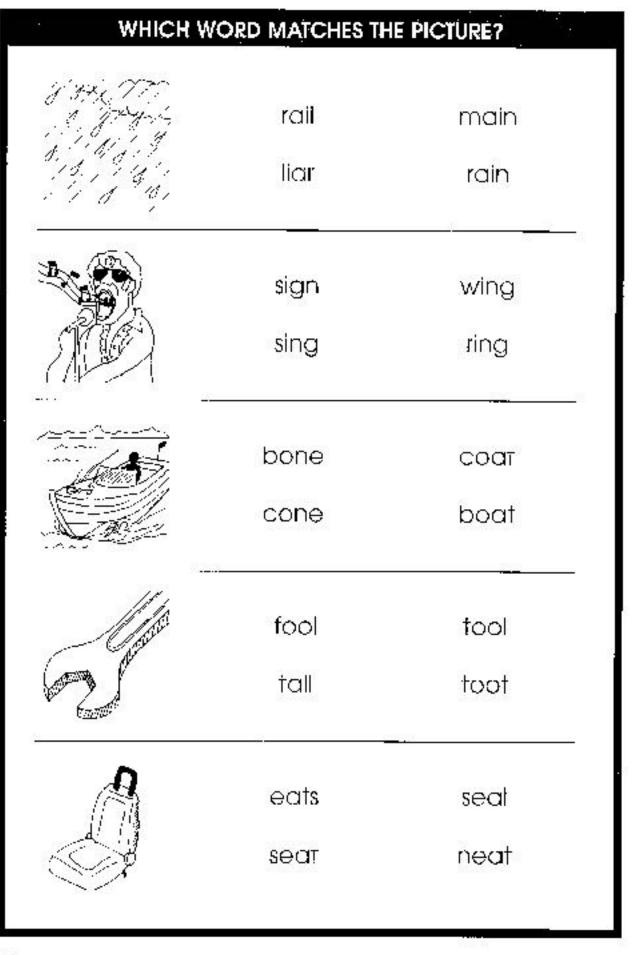





CONTRAST:	AUDITORY	VISUAL
DISTANT:	abla	\checkmark
CLOSE:		

INITIAL:	\square
FINAL:	
BLENDS:	



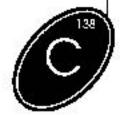


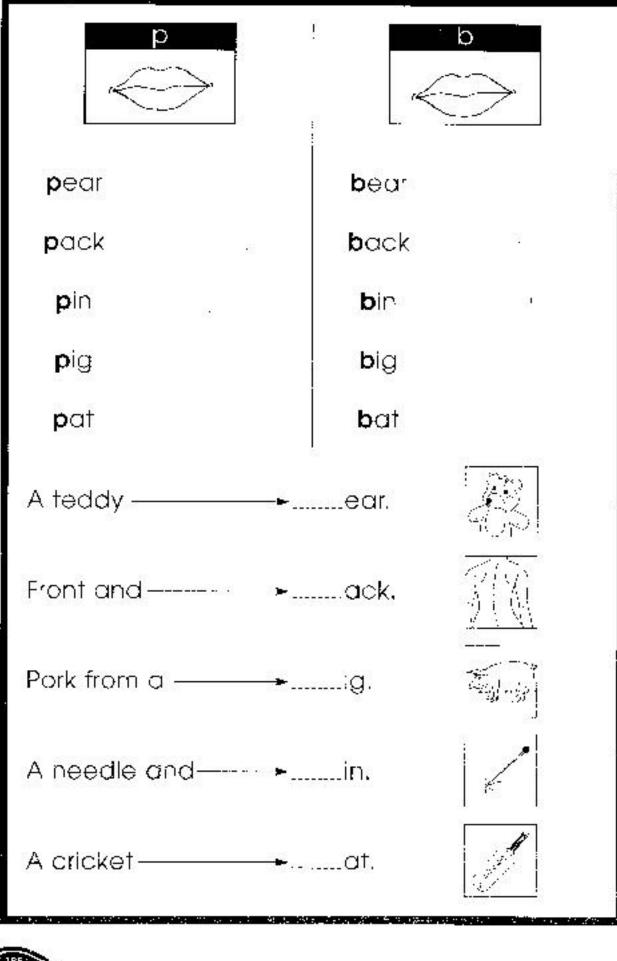


CONTRAST:	Auditory	WORD SHAPE	VOCABULARY
DISTANT:			HIGHER FREQUENCY:
CLOSE:			MEDIUM FREQUENCY: LOWER FREQUENCY:

WHICH WORD MATCHES THE PICTURE? flood aloud clock flock dollar locker collar polar hitch witch watch which funny tinny yummy sunny knock knot nook mock

VOCABULARY	CONTRAST:	AUDITORY	WORD SHAPE
HIGHER FREQUENCY: 🔲	DISTANT:		
MEDIUM FREQUENCY:	CLOSE:	7	







CONTRAST:	AUDITORY	VISUAL
DISTANT:		
CLOSE		

1. peach / beach	Lie on a sandy
2. pay / bay	Mygoes into The bank,
3. peg / beg	Teach the dog to
4. path / bath	Have a warm
5. peak / beak	We climbed the mountain
6. pet / bet	A gold fish is an ideal
7. pound / bound	Do they trade in the dollar or the?
8. pest / best	The mosquito is a
9. pounce / bounce	The ball willhigh in the air.
10.park / bark	Let's go for a walk in the

CONTRAST:	Auditory	VISUAL
DISTANT:		
CLDSE:		

ı



WHICH WORD DOES NOT RHYME?						
I.	built	wilt	cult	quilt		
2.	hole	foal	goal	gaol		
3.	flower	hour	poor	power		
4.	drove	stove	glove	wove		
5.	path	wrath	bath	hearth		
6.	myth	with	mouth	pi ⁱ h		
7.	hot	what	cot	bat		
8.	weak	break	beak	leek		
9.	grown	known	moan	nour		
10.	brood	food	blood	rude		

Phonic Spelling	Spelling Rule	Exception
		171





Ordering Information

You can order this and any other items:

- online at www.silvereye.com.au
- by phone to 02 8090 5395

Alternatively, you can complete the order form below and:

- fax to: 02 8003 9201
- mail to:

Silvereye Educational Publications, 67 Central Road, Avalon, NSW 2107

All prices include GST and are correct at time of publication.

Freight

We use couriers for deliveries to most Australian destinations. Deliveries to PO Boxes or remote destinations are by Australia Post. Most orders are delivered within 7-14 days or sooner.

Australian Freight Rates

Sydney area:

- \$7.95 for orders up to 5kg
- \$10.95 for orders over 5kg or large/ bulky items

Rest of Australia (all States and Territories)

- \$9.95 for orders up to 3kg
- \$11.95 for orders up to 5kg
- larger orders charged based on weight and destination

There is an additional \$2.50 registered post charge for orders over \$200 which are delivered by Australia Post.

New Zealand Freight Rates

Based on weight. For orders up to 3kg the cost is typically similar or lower than the freight cost within Australia.

Our mission is to positively impact the education of children and youth; particularly those with special needs and students at risk of school failure; by providing educators, counsellors, other professionals and parents with practical, theoretically sound and affordable products and service.

We provide books, games, cards, DVDs, assessment materials and other resources to assist with:

- Special Education
- Behaviour
- Learning Difficulties
- Language & Communication
- Reading & Writing
- Guidance & Counselling
- Social Development

ORDER FORM							
QUANTITY	COE	DDE TITLE					AMOUNT
PURCHASER DETAILS							
NAME				DATE			
SCHOOL/ORG	SCHOOL/ORGANISATION						
ADDRESS	ADDRESS						
SUBURB				P	OSTCODE		
TELEPHONE			FAX				
EMAIL	MAIL						
PAYMENT DETAILS							
PAYMENT MET (please tick one)	THOD	CHE	QUE CREDIT CARD INVOICE SCHOOL	PURCHASE ORDER NUMBER (for school orders)			
CARD NUMBE	R			EXPIRY DATE			
NAME ON CAF	NAME ON CARD						
SIGNATURE							